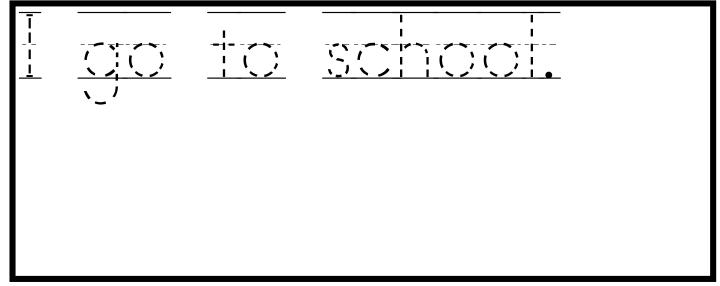



Directions: Write the beginning letter sound of each picture in the box to make the mystery sight word.

Directions: Write the mystery word 4 times.
Directions: Complete the sentence by writing in the missing sight word:



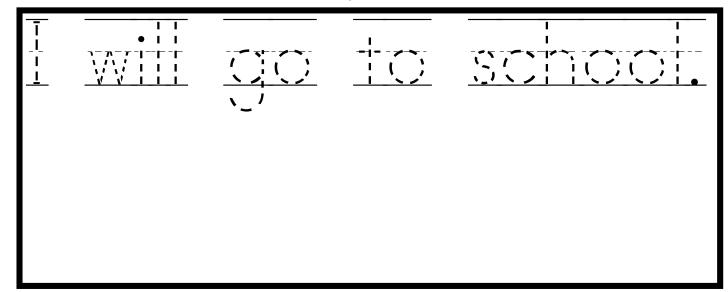


Directions: Write the mystery word 4 times.

, ,	

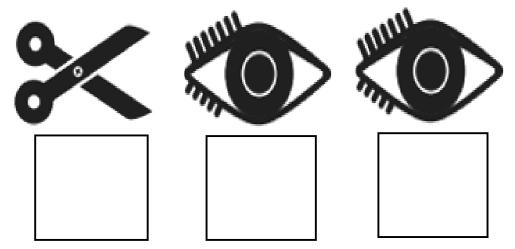
Directions: Complete the sentence by writing in the missing sight word:

I will ____ to school.



•		
1.	CO	\mathbf{n}
	arn	
	4111	8

Directions: Write the beginning letter sound of each picture in the box to make the mystery sight word.

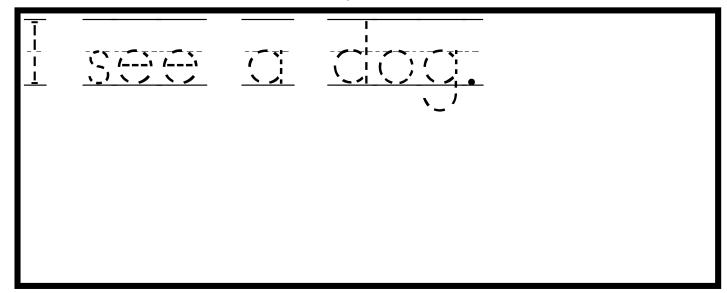


Directions: Write the mystery word 4 times.

, ,	

Directions: Complete the sentence by writing in the missing sight word:






Name Directions: Write the beginning letter sound of each picture in the box to make the mystery sight word. Directions: Write the mystery word 4 times. Directions: Complete the sentence by writing in the missing sight word: Directions: Trace the sentence. Draw a picture to match the sentence:

Name Directions: Write the beginning letter sound of each picture in the box to make the mystery sight word. Directions: Write the mystery word 4 times. Directions: Complete the sentence by writing in the missing sight word: Directions: Trace the sentence. Draw a picture to match the sentence:

- Name
Directions: Write the beginning letter sound of each picture in the box to make the mystery sight word.
Directions: Write the mystery word 4 times.
Directions: Complete the sentence by writing in the missing sight word:
My momdad.
Directions: Trace the sentence. Draw a picture to match the sentence:

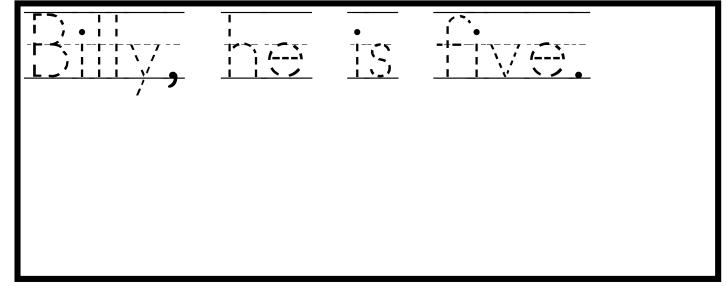
Directions: Write the beginning letter sound of each picture in the box to make the mystery sight word. Directions: Write the present word 4 times
Directions: Write the mystery word 4 times.
Directions: Complete the sentence by writing in the missing sight word: Directions: Trace the sentence. Draw a picture to match the sentence:



Directions: Write the mystery word 4 times.


Directions: Complete the sentence by writing in the missing sight word:

Billy, ____ is five



•
i-con
Learning

Directions: Write the beginning letter sound of each picture in the box to make the mystery sight word.



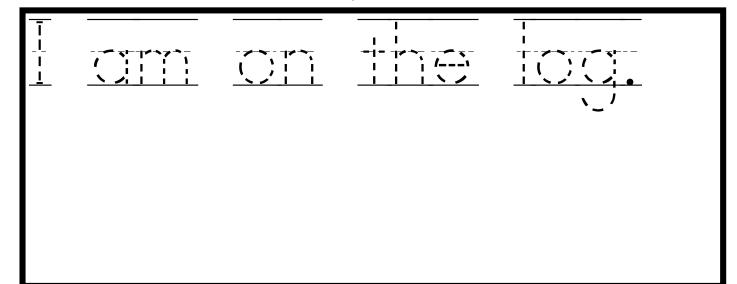
Directions: Write the mystery word 4 times.

, ,	

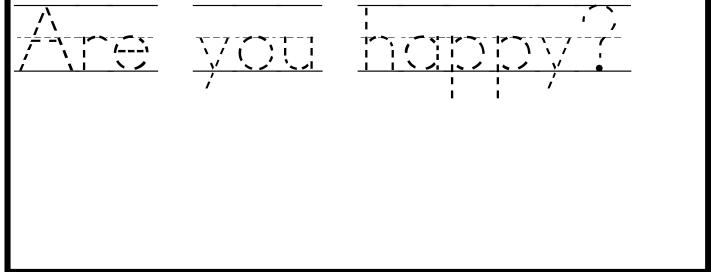
Directions: Complete the sentence by writing in the missing sight word:

lam

the log.




earning	Name			
Directions: \ mystery sigh		tter sound of each pict	rure in the box to make th	е
nysiery sign	i word.	Δ	IIIII	
	•	∫ _o \		
Directions	: Write the mystery wo	ord 4 times.		
Directions	· Complete the center	oca by writing in the m	issing sight word:	
———	s: Complete the senter	ice by writing in the m	issing signi word:	
	V	ou ha	appy	?
Directions	: Trace the sentence. [Oraw a picture to mate	ch the sentence:	
<u> </u>				



Directions: Write the beginning letter sound of each picture in the box to make the
mystery sight word.
Directions: Write the mystery word 4 times.
Directions: Complete the sentence by writing in the missing sight word:
shirt is red.
shirt is red.
Shirt is red. Directions: Trace the sentence. Draw a picture to match the sentence:
Shirt is red. Directions: Trace the sentence. Draw a picture to match the sentence:
Shirt is red. Directions: Trace the sentence. Draw a picture to match the sentence:
Shirt is red. Directions: Trace the sentence. Draw a picture to match the sentence:

•		
1 -	CO	m
Lе	arn	ing

Directions: Write the beginning letter sound of each picture in the box to make the mystery sight word.



Directions: Write the mystery word 4 times.

Directions: Complete the sentence by writing in the missing sight word:




- - - -		
		1 1













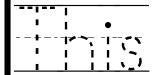
Directions: Write the mystery word 4 times.


Directions: Complete the sentence by writing in the missing sight word:


This is


























Directions: Write the mystery word 4 times.

Directions: Complete the sentence by writing in the missing sight word:

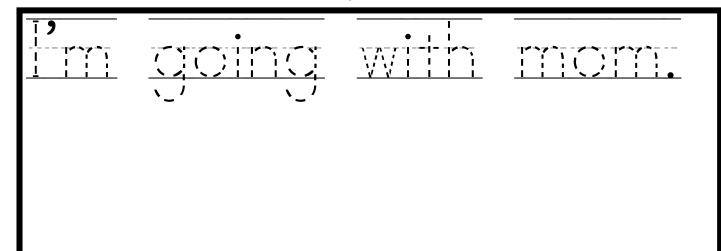
The light is _____



Directions: Write the mystery word 4 times.

Directions: Complete the sentence by writing in the missing sight word:

I'm going ____mom.







Directions: Write the mystery word 4 times.



Directions: Complete the sentence by writing in the missing sight word:

Pam came ____ play.



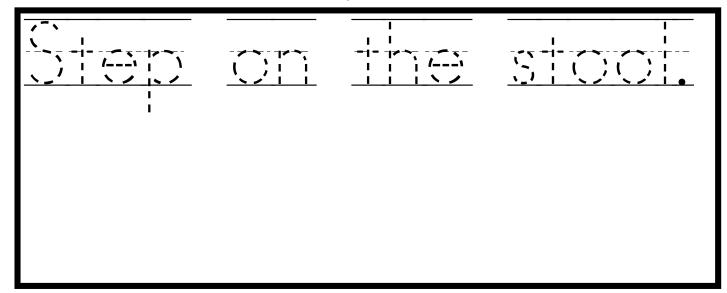



Directions: Write the mystery word 4 times.

 <u> </u>	

Directions: Complete the sentence by writing in the missing sight word:

Step ___ the stool.

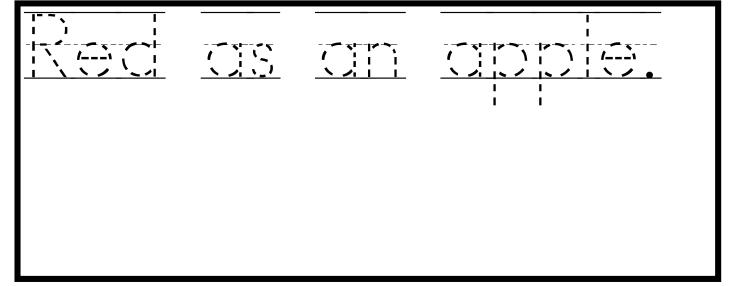




Directions: Write the mystery word 4 times.

Directions: Complete the sentence by writing in the missing sight word:

Red ____ an apple.

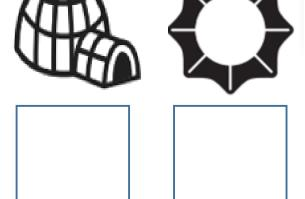


ĭ.	CC	m
Lе	arn	ing

Directions: Write the beginning letter sound of each picture in the box to make the mystery sight word. Directions: Write the beginning letter sound of each picture in the box to make the mystery sight word.
Directions: Write the mystery word 4 times.
Directions: Complete the sentence by writing in the missing sight word:
sad today.
Directions: Trace the sentence. Draw a picture to match the sentence:

•	
ĭ.	con
Le	arning

Directions: Write the beginning letter sound of each picture in the box to make the mystery sight word.

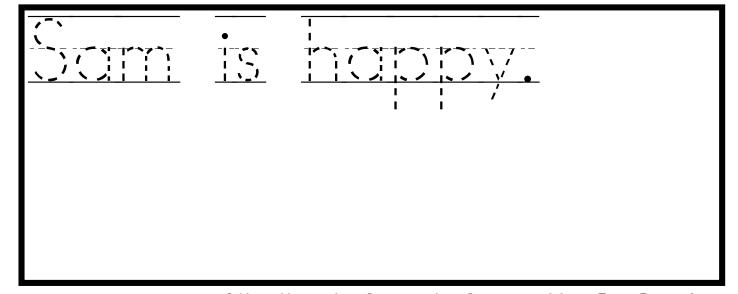


Directions: Write the mystery word 4 times.

, ,	

Directions: Complete the sentence by writing in the missing sight word:

Sam — happy.






Directions: Write the mystery word 4 times.




Directions: Complete the sentence by writing in the missing sight word:

I will ____ five today.



•		
1.	CC	n
		ing
-	all	rrmg

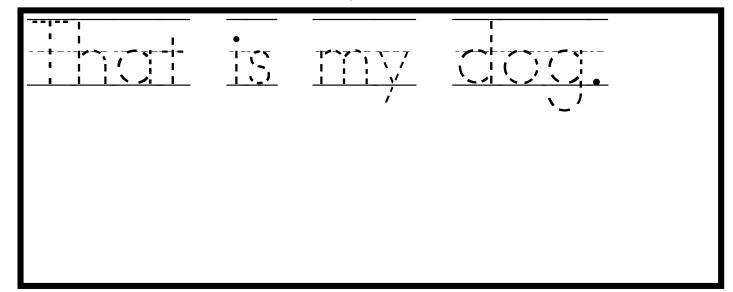
Directions: Write the beginning letter sound of each picture in the box to make the mystery sight word.



Directions: Write the mystery word 4 times.

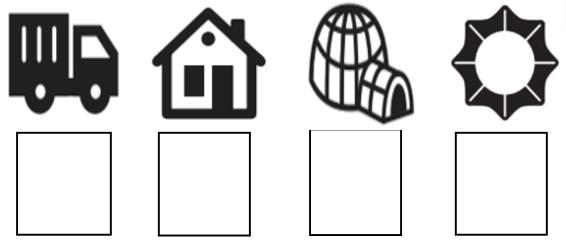
Directions: Complete the sentence by writing in the missing sight word:

is my dog.



•			
i.	C	\mathbf{on}	١
ъ	ear.	nin	8

Directions: Write the beginning letter sound of each picture in the box to make the mystery sight word.

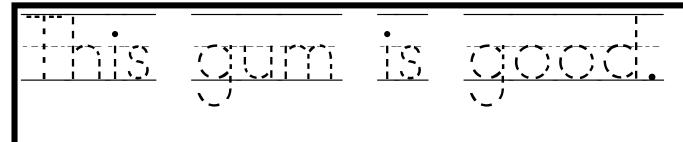



Directions: Write the mystery word 4 times.

, ,	

Directions: Complete the sentence by writing in the missing sight word:

gum is good.

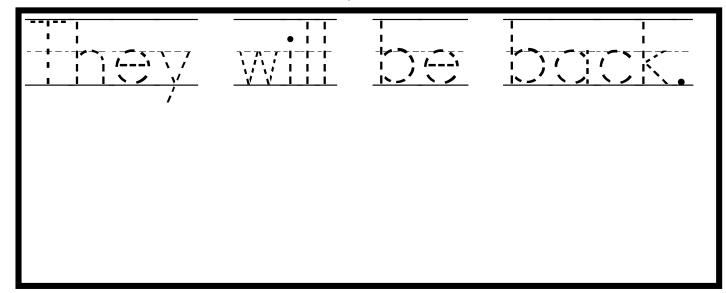




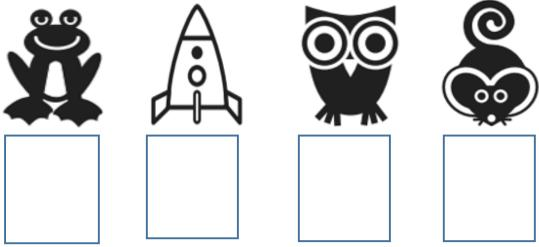
Directions: Write the mystery word 4 times.

Directions: Complete the sentence by writing in the missing sight word:

 will	be	back.



Dispersioner Write the beginning letter cound of each picture in the box to make the					
Directions: Write the beginning letter sound of each picture in the box to make the nystery sight word.					
Directions: Write the mystery word 4 times.					
Directions: Write the mystery word 4 times.					
Tom can today.					
Directions: Trace the sentence. Draw a picture to match the sentence:					
Tom con play today.					



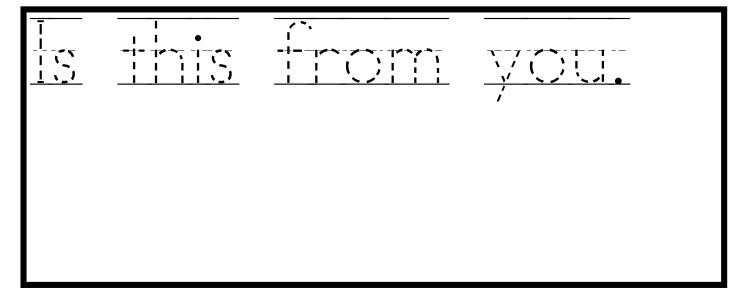
Directions: Write the mystery word 4 times.

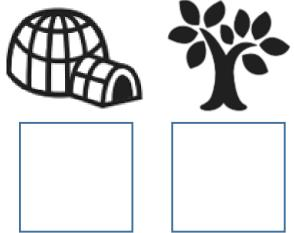
 <u> </u>	

Directions: Complete the sentence by writing in the missing sight word:

Is this ____ ye

you?

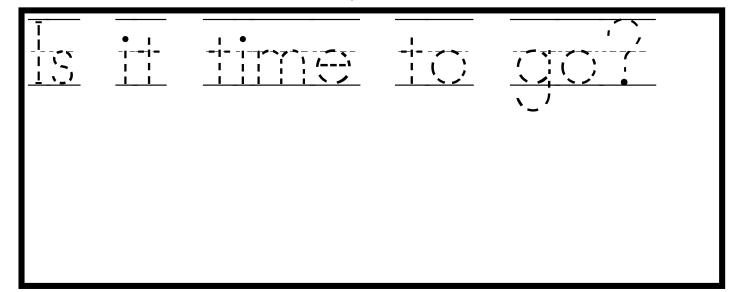




Directions: Write the mystery word 4 times.

Directions: Complete the sentence by writing in the missing sight word:

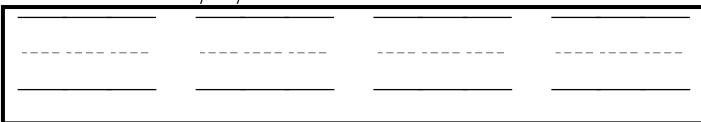
Is ____ time to go?



i-con Learning	Name	
	rite the beginning letter sound of each picture in the box to make the	
mystery sigh	word.	

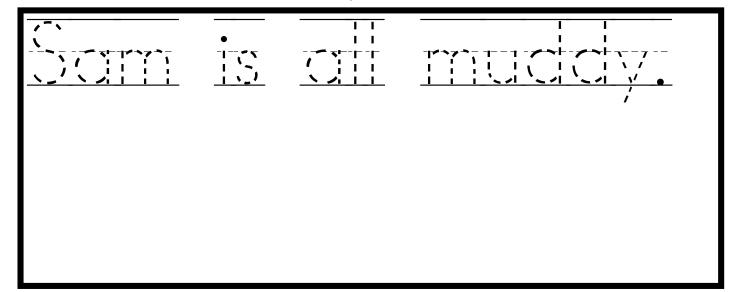



Directions: Write the mystery word 4 times.



Directions: Complete the sentence by writing in the missing sight word:







Directions: Write the mystery word 4 times.

Directions: Complete the sentence by writing in the missing sight word:

Jim, ___ runs fast.

